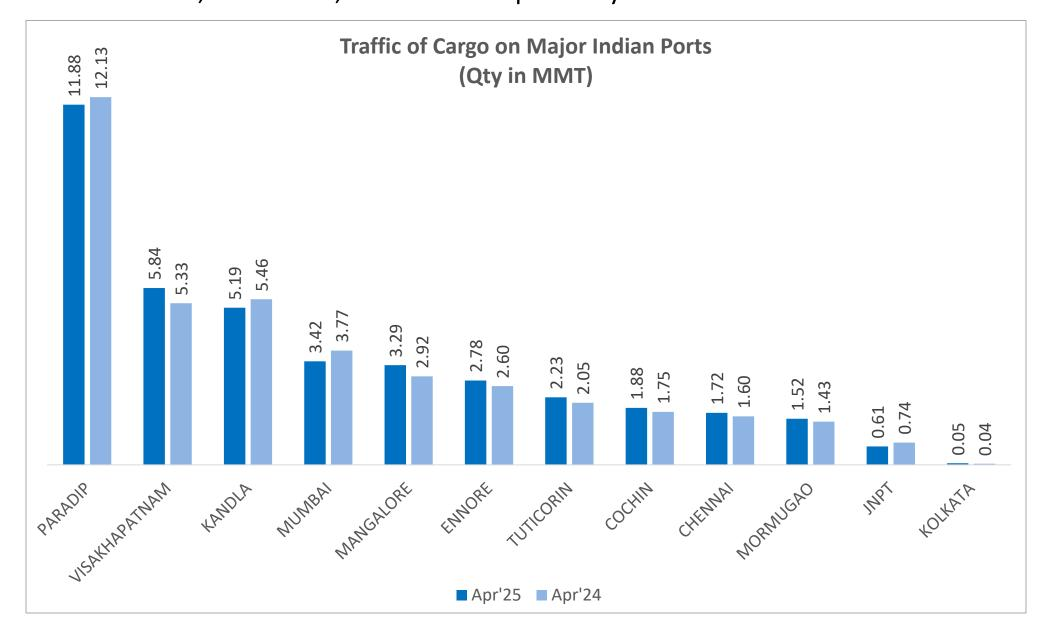




KEY POINTS MAJOR PORTS

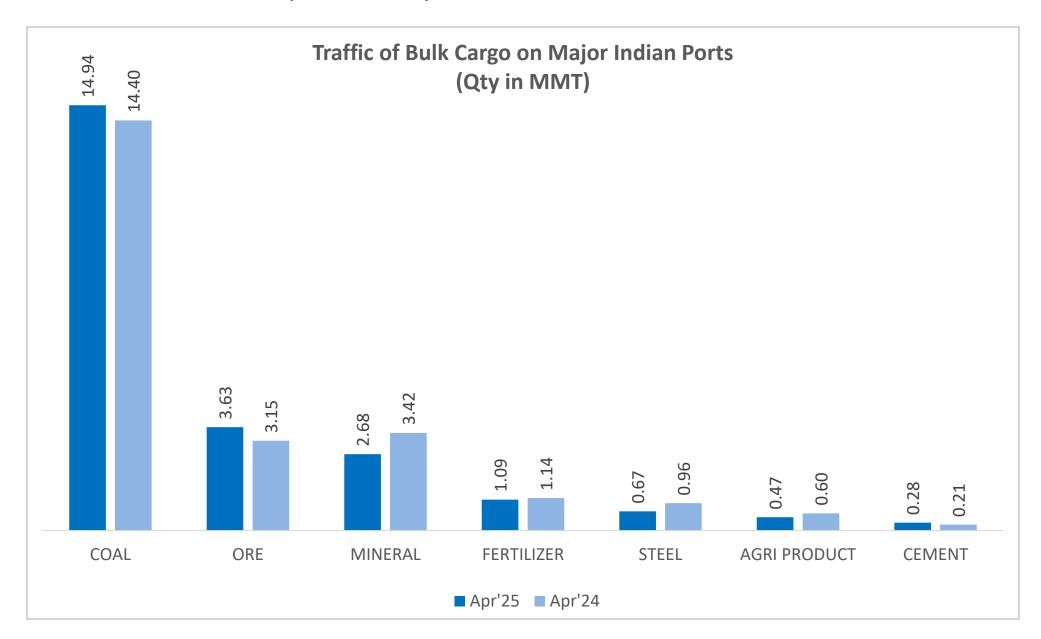
- Between major and minor ports, 84.02 MMT of traffic saw movement in Apr'25 as compared to the same period last fiscal.
- Major ports reported volume to incline at 40.41 MMT in Apr'25, as compared to total volume of 39.83 MMT during same period last year.
- Traffic wise Paradip, Visakhapatnam and Kandla showed the highest traffic at 11.88 MMT, 5.84 MMT, 5.19 MMT respectively.



CARGO PERFORMANCE MAJOR PORTS

BULK CARGO

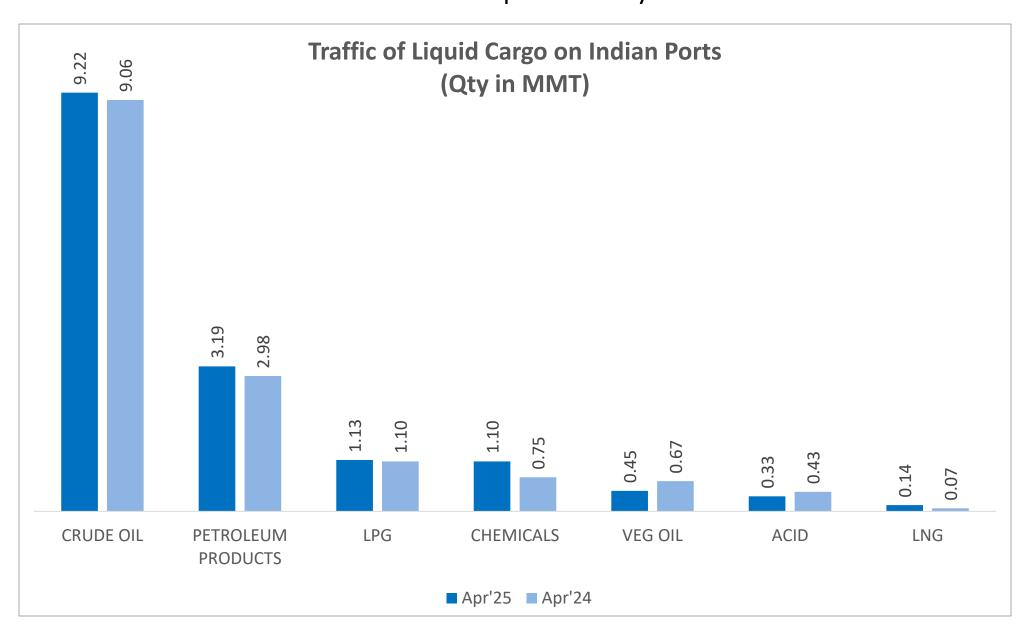
- Coal traffic on Major Indian ports stood at 14.94 MMT in Apr'25.
- Shipments of ore through the 12 major ports, increased significantly at 3.63 MMT in Apr'25 as compared to 3.15 MMT in Apr'24.
- Total Bulk Cargo traffic at major ports decreased to 23.74 MMT from 23.88 MMT for the same period last year.



CARGO PERFORMANCE MAJOR PORTS

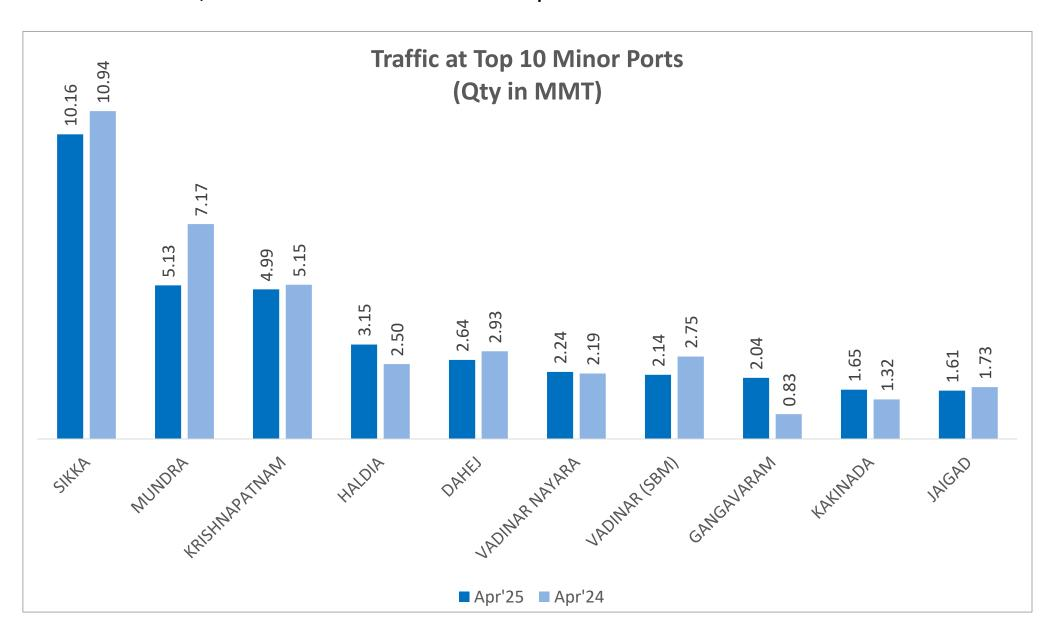
LIQUID CARGO

- P.O.L., Crude, LPG/LNG shipments rose to 13.68 MMT while Other Liquids traffic at major port rose to 1.88 MMT.
- Total Liquid Cargo traffic at major ports increased during Apr'25 to 15.56 MMT from 15.04 MMT for the same period last year.



KEY POINTS MINOR PORTS

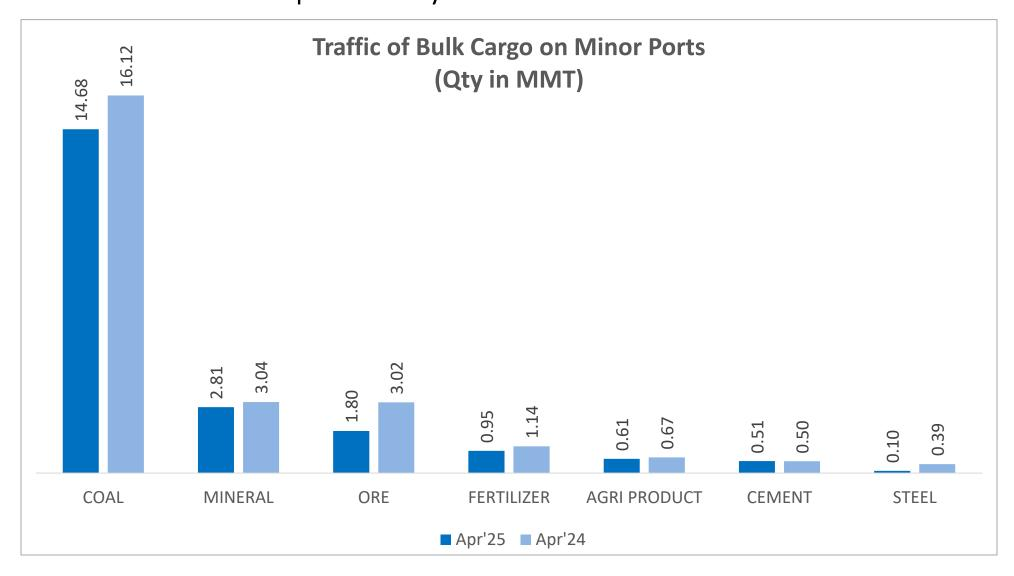
- Minor ports reported volume of 43.61 MMT in Apr'25 as compared to 48.56 MMT during same period last year.
- Traffic wise top three ports Sikka, Mundra & Krishnapatnam showed traffic of 10.16 MMT, 5.13 MMT & 4.99 MMT resp.



CARGO PERFORMANCE MINOR PORTS

BULK CARGO

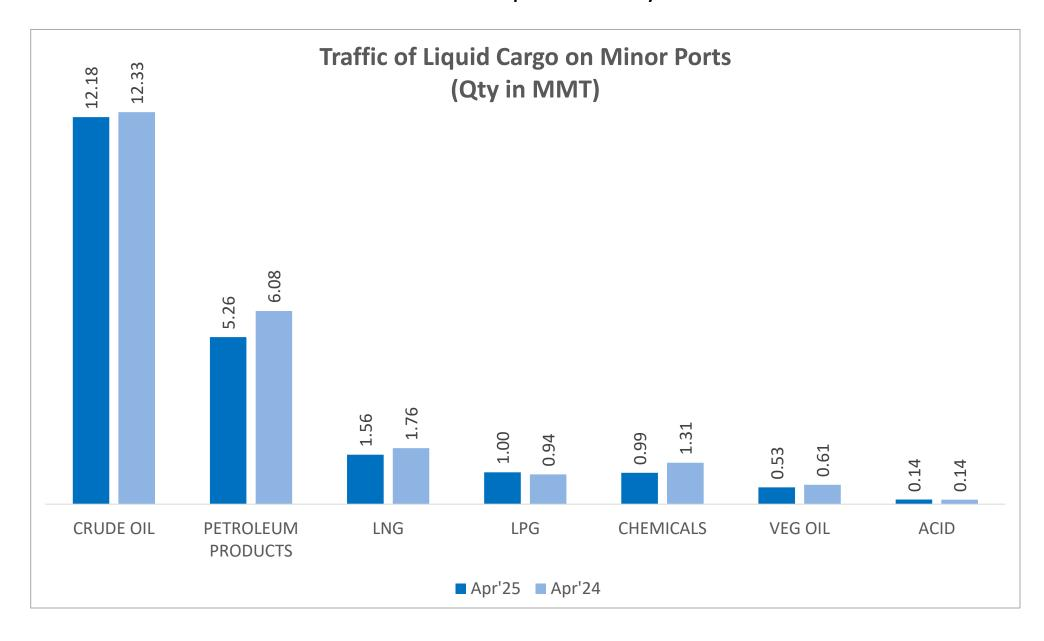
- Coal shipment at Indian minor ports during Apr'25 recorded volume to 14.68 MMT from 16.12 MMT for the same period last year.
- There was an increase in the shipment of cement to 0.51 MMT in Apr'25 from 0.50 MMT in Apr'24.
- Total Bulk Cargo traffic at minor ports decreased to 21.46 MMT from 24.87 MMT for the same period last year.



CARGO PERFORMANCE MINOR PORTS

LIQUID CARGO

- Crude oil, POL & LPG/LNG shipments at Indian minor ports was recorded at 20.00 MMT and other Liquids traffic at minor port rose to 1.66 MMT in Apr'25.
- Total Liquid Cargo traffic at minor ports decreased during Apr'25 to 21.66
 MMT from 23.17 MMT for the same period last year.



OTHER REPORTS FOR MAY 2025

- J. M. BAXI Monthly Agri Products Update
- J. M. BAXI Monthly Automotive Logistics Update
- J. M. BAXI Monthly Cement Update
- J. M. BAXI Monthly Coal Update
- J. M. BAXI Monthly Chemical Update
- J. M. BAXI Monthly Container Update
- J. M. BAXI Monthly Cruise Shipping Update
- J. M. BAXI Monthly Veg Oil Update
- J. M. BAXI Monthly Fertilizer Update
- J. M. BAXI Monthly Liquid Gases Update
- J. M. BAXI Monthly Mineral and Metal Update
- J. M. BAXI Monthly Oil and Petroleum Update
- J. M. BAXI Monthly Port Update
- J. M. BAXI Monthly Project Cargo Update
- J. M. BAXI Monthly Seafarers Insights Update
- J. M. BAXI Monthly Steel Update

Research and Analysis Desk

J. M. BAXI.

Godrej Coliseum, Office No. 801, 8th floor, "C" wing, Behind Everard Nagar, Off. Somaiya Road, Sion. Mumbai - 400022 INDIA.

> T: 022 61077100 Ext 161/145, | M: 091-7506004224 / 7045659111

E: <u>shwetalk@jmbaxi.com</u> | W: <u>www.jmbaxico.com</u>